

SL/BSE/NSE/18

August 9, 2018

The Manager,	Dy. General Manager,
Listing Department,	Department of Corporate Services,
National Stock Exchange of India Ltd.,	BSE LIMITED,
'Exchange Plaza' C-1, Block G,	First Floor, P.J. Towers,
Bandra-Kurla Complex, Bandra (E),	Dalal Street, Fort,
Mumbai-400 051.	Mumbai – 400001.
cmlist@nse.co.in	Corp.compliance@bseindia.com
Security ID: SUBROS	Security ID: SUBROS

Dear Sir/Madam

Sub: Financial Results and outcome of Board Meeting

Pursuant to the regulation 30 and other applicable regulations of SEBI (Listing Obligations and Disclosure Requirements) Regulations, 2015, please note / find enclosed the following:

- (1) Unaudited financial results for the quarter ended 30th June, 2018, duly approved by the Board of Directors in the meeting held on 9th August, 2018 (Annexure-A)
- (2) Limited Review Report for the quarter ended 30th June, 2018 (Annexure-B)
- (3) Presentation to be shared with the analysts/institutional investors in respect of the above said unaudited financial results (Annexure-C)
- (4) Mr. Keiichi Yamauchi, Alternate Director to Mr. Y. Iida automatically vacated his office in accordance with provisions of Section 161 of the Companies Act, 2013 due to return of original director to India.
- (5) Mr. Yasuhiro Iida, Nominee Director has nominated the re-appointment of Mr. Keiichi Yamauchi as his Alternate Director w.e.f 10th August, 2018. His brief profile is attached herewith. (Annexure- D)

The meeting commenced at 11.45 am and concluded at 1.30 pm.

We request you to kindly take the same on record.

Thanking you,

Yours faithfully, for SUBROS LIMITED

Rakesh Arora Company Secretary



CIN :- L74899DL1985PLC020134

Corporate & LGE Trade Centre, Barakhamba New Delhi-110 Lane 001 (India) Regd. Office Fax Phone 011-23414946-49 011-23414945 Website : www.subros.com B-188 & C-51, Phase-II, Noida - 20130 Phone : 0120-2562226. Noida 201304. P.O. NEPZ, Distt. Gautambudh Nagar (U.P.) (India) 2 6 . 2 4 6 0 1 3 5 F a x : 0 1 2 0 - 2 5 6 2 7 8 3 Works Plot No. 395/396, Sector 8. IMT Manesar, Gurgaon -Manesar Unit (Haryana) 122051 : 0124 - 2291764 (30 Lines) Fax : 0124 - 2291835 MIDC-Chakan Industrial Area.(Chakan-Talegaon Road),Chakan,Pune-410501 Phone **Pune Unit** 8&9. 02135-663131 one Fax 02135 663140

SUBROS LIMITED

REGD. OFFICE : LGF, WORLD TRADE CENTRE, BARAKHAMBA LANE, NEW DELHI-110001

CIN :- L74899DL1985PLC020134; Tel: 011-23414946 Fax: 011-23414945

website:www.subros.com; email:rakesh.arora@subros.com

STATEMENT OF STANDALONE UNAUDITED FINANCIAL RESULTS FOR THE QUARTER ENDED 30th JUNE, 2018

S. No.	Darticulare	Quarter ended			(Rs. In Lakhs) Year ended	
		30th June, 2018 (UNAUDITED)	31st March, 2018 (UNAUDITED) (Refer note 10)	30th June, 2017 (UNAUDITED)	31st March, 2018 (AUDITED)	
1	Revenue from operations (Refer Note 8)	53,169	55,215	47,149	1,96,956	
11	Other Income	411	(41)	56	743	
111	Total Revenue (I + II)	53,580	55,174	47,205	1,97,699	
IV	Expenses					
	a) Cost of materials consumed	37,473	37,387	29,264	1,33,450	
	 b) Changes in inventories of finished goods and work-in progress 	(113)	768	(491)	45	
	c) Excise Duty			5,667	5,667	
	d) Employee benefits expense	5,260	5,427	4,136	18,812	
	e) Finance costs	1,402	1,146	940	4,121	
	f) Depreciation and amortization expense	1,876	2,419	2,104	9,200	
	g) Other expenses	4,850	5,264	4,146	17,984	
	Total expenses (IV)	50,748	52,411	45,766	1,89,279	
۷	Profit/(Loss) before exceptional items and tax (III - IV)	2,832	2,763	1,439	8,420	
VI	Exceptional Items (Refer Note 7)	(334)		(90)	(182	
VII	Profit/(Loss) before tax (V + VI)	2,498	2,763	1,349	8,238	
VIII	Tax expense (a) Current Tax					
	(b) Deferred Tax	552	612	302	1,787	
IX	Profit/(Loss) for the period/year (VII - VIII)	53	292	(5)	389	
100000	Other Comprehensive Income Items that will not be reclassified to profit or loss	1,893	1,859	1,052	6,062	
	(a) Gain/(Loss) of defined benefit obligations	(2)	14	(7)	(7	
	(b) Income tax relating to above	1	(4)	2	2	
1	Other Comprehensive Income for the period/year (net of tax) (a+b)	(1)	10	(5)	(5	
XI	Total Comprehensive Income for the period/year (IX + X)	1,892	1,869	1,047	6,057	
XII	Paid-up equity share capital	1200	1,200	1,200	1,200	
XIII	Face value of share (Rs.)	2	2	2	1,200	
XIV	Earnings per share (of Rs. 2 each) (not annualized)		90.566.012			
	Basic	3.15	3.10	1.75	10.11	
	Diluted	3.15	3.10	1.75	10.11	

Notes: -

1 The above financial results were reviewed by the Audit Committee and approved by the Board of Directors at their meetings held on 9th August, 2018.

2 The financial results of the Company have been prepared in accordance with the recognition and measurement principles of Indian Accounting Standards ("IND AS") as notified under the Companies (Indian Accounting Standards) Rules, 2015 and relevant amendment rules issued thereafter.

3 The format for unaudited quarterly results as prescribed in SEBI's Circular CIR/CFD/CMD/15/2015 dated 30th November, 2015 has been modified to comply with requirements of SEBI's circular dated 5th July, 2016 on IND AS and Schedule III to the Companies Act, 2013 applicable to companies that are required to comply with IND AS.

4 Effective 1st April, 2018, the Company has adopted Ind AS 115 "Revenue from Contracts with Customers" using the modified retrospective method, which is applied to contracts as of 1st April, 2018. Accordingly, the comparatives have not been retrospectively adjusted. The effect on adoption of Ind AS 115 was not material to the financial results for the quarter ended 30th June, 2018.



- 5 Pursuant to the approval of Board of Directors in their meeting held on 28th May, 2018 for closure of Company's overseas subsidiary Thai Subros Ltd, the management has assessed the recoverability of their investment in subsidiary as on 30th June, 2018 and recognised the provision for diminution in the value of its investment in subsidiary amounting to Rs. 14 Lakhs during the quarter ended 30th June, 2018 included in Other expenses in these results.
- 6 The Company's operations comprise of only one segment i.e. parts & components for Automotive Airconditioning Systems. Hence, no further information is required to be given in respect of segment.
- 7 a) The Company has introduced the Voluntary Separation Scheme to provide an opportunity to the workmen of Pune Plant to opt for early separation to optimise on manpower cost and productivity improvement and incurred one time expenditure of Rs. 334 Lakhs during the quarter ended 30th June, 2018. This has been disclosed as Exceptional Item in these results.

b) There was a fire accident in one of the plants of the Company situated at Manesar on 29th May, 2016. The fire had severely impacted the building, stocks, plant & machinery. These assets were adequately insured with reinstatement clause and a claim has been made with the insurance company. An interim amount has been received from the insurance company against the claim lodged. Special/urgent actions to restart supplies to the customers post fire accident has temporarily resulted into additional costs incurred during the quarter ended 30th June, 2017 and year ended 31st March, 2018 which have been disclosed as Exceptional Item in these results.

8 Revenue from operations for periods upto 30th June, 2017 include excise duty, which is discontinued effective 1st July, 2017 upon implementation of Goods and Services Tax (GST) in India. In view of the aforesaid restructuring of indirect taxes, revenue from operations for the quarter ended 30th June, 2017 and year ended 31st March, 2018 are not strictly relatable to current period numbers. The following additional information is being provided to facilitate such understanding.

Particulars	Quarter ended			Year ended	
	30th June, 2018 (UNAUDITED)	31st March, 2018 (UNAUDITED)	30th June, 2017 (UNAUDITED)	31st March, 2018 (AUDITED)	
Revenue from operations	53,169	55,215	47,149	1,96,956	
Less : Excise Duty	•	•	5,667	5,667	
Revenue from operations excluding Excise Duty	53,169	55,215	41,482	1,91,289	

9 Deferred tax is after adjusting Minimum Alternate Tax credit entitlement.

- 10 Figures for the quarter ended 31st March, 2018 represent the difference between the audited figures in respect of full financial year and the published figures for the nine months ended 31st December, 2017 which were subject to limited review.
- 11 The previous period figures have been regrouped/rearranged/reclassified, wherever necessary.

Place : New Delhi Dated : 9th August, 2018

For and on behalf of SUBROS LIMITED umm RAMESH SURI DE CHAIRMAN.



Price Waterhouse Chartered Accountants LLP

The Board of Directors Subros Limited LGF, World Trade Centre, Barakhamba Lane, New Delhi - 110001

- 1. We have reviewed the unaudited financial results of Subros Limited (the "Company") for the quarter ended June 30, 2018 which are included in the accompanying 'Statement of standalone unaudited financial results for the quarter ended June 30, 2018' (the "Statement"). The Statement has been prepared by the Company pursuant to Regulation 33 of the SEBI (Listing Obligations and Disclosure Requirements) Regulations, 2015 (the "Listing Regulations, 2015") read with SEBI Circular No. CIR/CFD/FAC/62/2016 dated July 5, 2016 in this regard, which has been initialled by us for identification purposes. The Statement is the responsibility of the Company's management and has been approved by the Board of Directors. Our responsibility is to issue a report on the Statement based on our review.
- 2. We conducted our review in accordance with the Standard on Review Engagement (SRE) 2410, "Review of Interim Financial Information Performed by the Independent Auditor of the Entity" issued by the Institute of Chartered Accountants of India. This Standard requires that we plan and perform the review to obtain moderate assurance as to whether the Statement is free of material misstatement.
- 3. A review is limited primarily to inquiries of company personnel and analytical procedures applied to financial data and thus provides less assurance than an audit. We have not performed an audit and, accordingly, we do not express an audit opinion.
- 4. Based on our review conducted as above, nothing has come to our attention that causes us to believe that the Statement has not been prepared in all material respects in accordance with the applicable Accounting Standards prescribed under Section 133 of the Companies Act, 2013 and other recognised accounting practices and policies, and has not disclosed the information required to be disclosed in terms of Regulation 33 of the Listing Regulations, 2015 read with SEBI Circular No. CIR/CFD/FAC/62/2016 dated July 5, 2016 in this regard including the manner in which it is to be disclosed, or that it contains any material misstatement.
- 5. The standalone financial results of the Company for the quarter ended June 30, 2017 prepared in accordance with Companies (Indian Accounting Standards) Rules, 2015, were reviewed by another firm of chartered accountants who, vide their report dated August 10, 2017, expressed an unmodified conclusion on those financial results.

Our conclusion is not qualified in respect of this matter.

For Price Waterhouse Chartered Accountants LLP Firm Registration Number: 012754N/N500016

0 1 er

Rajib Chatterjee Partner Membership Number 057134

Place: New Delhi Date: August 09, 2018

> Price Waterhouse Chartered Accountants LLP, Building No. 8, 7th & 8th Floor, Tower - B, DLF Cyber City Gurgaon - 122 002

T: +91 (124) 4620000, 3060000, F: +91 (124) 4620620

Registered office and Head office: Sucheta Bhawan, 11A Vishnu Digambar Marg, New Delhi 110 002

Price Waterhouse (a Partnership Firm) converted into Price Waterhouse Chartered Accountants LLP (a Limited Liability Partnership with LLP identity no: LLPIN AAC-5001) with effect from July 25, 2014. Post its conversion to Price Waterhouse Chartered Accountants LLP, its ICAI registration number is 012754N/N500016 (ICAI registration number before conversion was 012754N)

Subr



Investor Presentation



SAFE HARBOUR

This presentation might contain forward looking statements which involve a number of risks, uncertainties and other factors that could cause the actual results to differ materially from those in the forward looking statements. The Company undertakes no obligation to update these to reflect the events or circumstances thereof. Secondly, these statements should be understood in conjunction with the risks the company faces.

Corporate Presentation







Index

Sr .No.	Торіс	
1	Results Q1, FY 2018-19	
2	Result analysis – Q1 - FY 2018-19 v/s Q4 - FY 2017-18	
3	Result analysis – Q1 - FY 2018-19 v/s Q1 - FY 2017-18	
4	Way Forward	

Corporate Presentation



Slide No.	
4	
5 ~ 7	
8~10	
11	



Occurren Frederik				V
PARTICULARS	30.06.2018	Quarter Ended 31.03.2018	30.06.2017	Year Ended 31.03.2018
Gross Sale	53108	54851	47117	196419
et Sales	53108	54851	41450	190751
Other Operating Income	61	364	32	538
Net Income from Operation	53169	55215	41482	191289
Other Income	411	-41	56	743
Net Revenue	53580	55174	41538	192032
Raw Material Consumed	37360	38155	28773	133495
'otal Material cost % to Net Sales	70.35%	69.56%	69.42%	69.98%
taff Cost	5260	5427	4136	18812
Staff cost % to Net Sales	9.90%	9.89%	9.98%	9.86%
Other Exp.	4850	5264	4146	17984
Other Exps. % to Net Sales	9.13%	9.60%	10.00%	9.43%
EBIDTA	6110	6328	4483	21741
% to Net Sales	11.50%	11.54%	10.82%	11.40%
Depreciation and Amortisation exp	1876	2419	2104	9200
Depreciation % to Net Sales	3.53%	4.41%	5.08%	4.82%
nterest	1402	1146	940	4121
nterest cost % to Net Sales	2.64%	2.09%	2.27%	2.16%
Net Profit/(Loss)	2831	2763	1439	8420
% to Net Sales	5.33%	5.04%	3.47%	4.41%
Exceptional Items	-334	-	-90	-182
Profit from Ordinary Activities	2497	2763	1349	8238
% to Net Sales	4.70%	5.04%	3.25%	4.32%
(a) Current Tax	552	612	0	1787
(b) Deferred Tax	53	292	297	389
Net Profit after Tax/(Loss)	1892	1859	1052	6062
% to Net Sales	3.56%	3.39%	2.54%	3.18%
Other Comprehensive Income (net of tax)	-1	10	-5	-5
Fotal Comprehensive Income	1891	1869	1047	6057
% to Net Sales EPS	3.56% 3.15	3.41% 3.10	2.53% 1.75	3.18% 10.11

Corporate Presentation



Q1 FY 2018-19 VS Q4 FY 2017-18

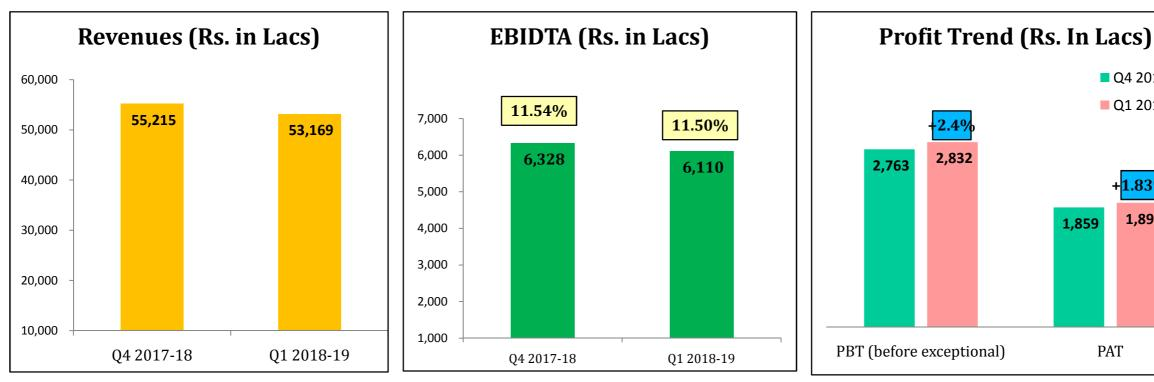
Corporate Presentation





Subres

Result Analysis Q1, FY 2018-19 v/s Q4, FY 2017-18



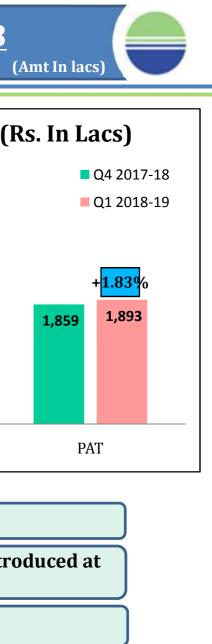
Realisation of EBIDTA Level of 11.50%

Exceptional Expenses of Rs.334 lacs incurred in Q1 2018-19 on account of Voluntary Separation Scheme introduced at Pune plant

PAT levels at 3.56%

Corporate Presentation

SUZUKI SUbres DENSO



Subres Key Financial Ratios Q1 FY 2018-19 v/s Q4 FY 2017-18

Indicators	Q1 2018-19	Q4 2017-18	Change
Net Sales (Rs. in Lacs)	53,108	54,851	-1,743
Other Income (Rs. in Lacs)	411	-41	452
Material Cost	70.35%	69.56%	0.79
Employee Cost	9.90%	9.89%	0.00
Other Expenses	9.13%	9.60%	(0.46)
Op. EBIDTA	11.50%	11.54%	(0.03)
Finance Cost	2.64%	2.09%	0.55
Depreciation	3.53%	4.41%	(0.96)
PBT (before exceptional)	5.33%	5.04%	0.38
РАТ	3.56%	3.39%	0.25

• Material cost is increased due to change in product mix and adverse movement in foreign currency

• Finance cost is high because of MTM loss on foreign currency liabilities as a result of currency depreciation.

• Other income are higher due to realized currency gain on Hedging & MTM on derivative contracts.

*Green Indicator is Positive, Yellow is moderate and Red indicator is negative.

7

Corporate Presentation







Q1 FY 2018-19 VS *Q1 FY 2017-18*

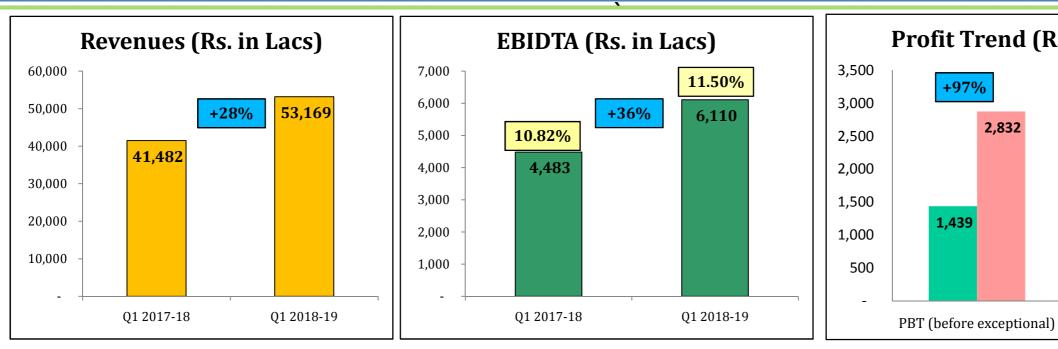
Corporate Presentation





Subres

<u>Result Analysis Q1, FY 2018-19 v/s Q1, FY 2017-18</u>



Realisation of EBIDTA Level of 11.50%

Net Sales recorded a growth of 28% in Q1 2018-19 over corresponding Quarter

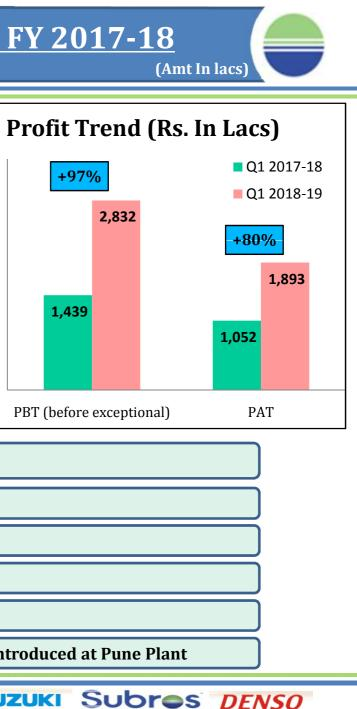
Improvement in EBIDTA margins, Q1 FY 2018-19 -11.50% v/s Q1 FY 2017-18 -10.82%

Improvement in PBT (before exceptional exp.) by 97% over corresponding Quarter.

Improvement in PAT (after exceptional exps) by 80% over corresponding Quarter.

Exceptional Expenses of Rs. 334 lacs incurred in Q1 2018-19 on account of Voluntary Separation Scheme introduced at Pune Plant

Corporate Presentation



Subres

<u>Result Analysis Q1, FY 2018-19 v/s Q1, FY 2017-18</u>

Indicators	Q1 2018-19	Q1 2017-18	Change
Net Sales (Rs. in Lacs)	53,108	41,450	11,658
Other Income (Rs. in Lacs)	411	56	355
Material Cost	70.35%	69.42%	0.92
Employee Cost	9.90%	9.98%	(0.08)
Other Expenses	9.13%	10.00%	(0.87)
Op. EBIDTA	11.50%	10.82%	0.69
Finance Cost	2.64%	2.27%	0.37
Depreciation	3.53%	5.08%	(1.63)
PBT (before exceptional)	5.33%	3.47%	1.94
РАТ	3.56%	2.54%	1.10

• Material cost is increased due to change in product mix, increased commodity prices and negative currency movement

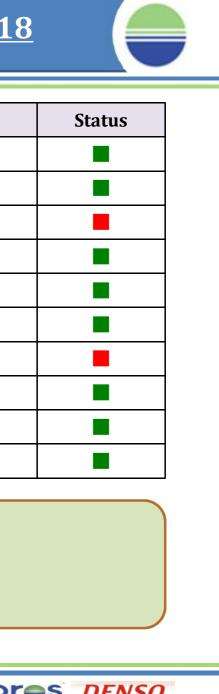
• Finance cost is high because of MTM loss on foreign currency liabilities as a result of currency depreciation.

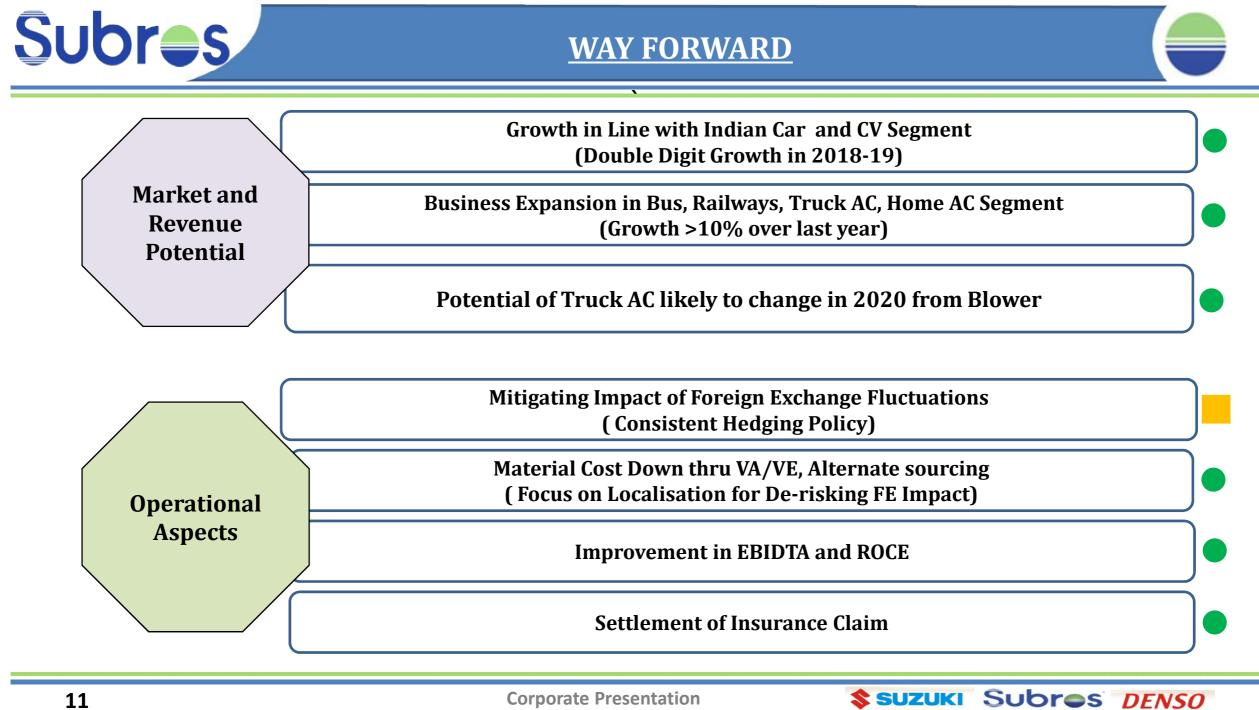
• Other income are higher due to realized currency gain on Hedging & MTM on derivative contracts.

*Green Indicator is Positive , Yellow is moderate and Red indicator is negative.

10

Corporate Presentation







<u>Thank You</u>

www.subros.com

Corporate Presentation



12



Annexure - D

Details required under Regulations 30 of SEBI (Listing Obligations and Disclosure Requirements) Regulations, 2015, read with SEBI Circular No. CIR/CFD/CMD/4/2015 dated September 9, 2015 is

departments.

of the Company.

Mr. Keiichi Yamauchi automatically vacated the office of Alternate Director pursuant to provisions of Section 161 of the Companies Act, 2013 on August 9, 2018 (Mr. Yasuhiro Iida- Original Director reached India.

Re- appointed on 10th August, 2018 as an Alternate Director

Mr. Keiichi Yamauchi is Chairman and CEO of Denso International in India and is taking care of India operation of Denso companies. Mr. Yamauchi is associated with Denso for last more than 30 years and has worked in Human Relations, Corporate Legal and Planning

2 Date of Cessation: August 9, 2018

Date of appointment


Reason for Change:

3 **Brief Profile:**

Disclosure of Relationships 4 between Directors:

5 Other: He is not debarred from holding the office of director by

Mr. Keiichi Yamauchi is not related to any of the directors



1